
ELECTRIC ACTUATORS

FOR INDUSTRIAL PROCESS CONTROL



MINING AND MINERAL INDUSTRIES



Beck actuators are built to last—even in highly abusive conditions

Beck actuators have been providing accurate and reliable performance in the mining industry since the 1930s. Today, there are more reasons than ever to specify Beck actuators for modern mining operations.

Beck actuators are maintenance-free, which is particularly significant now that many operations are at peak production, but with a reduced maintenance staff.

When installed on important control applications, Beck actuators increase mineral recovery—which goes straight to the bottom line. Beck actuators also improve process efficiency, thereby resulting in substantial fuel savings.

With escalating competition and lower margins, having the Beck advantage is now more valuable than ever.



Model 11-200 on a Mixing Air Damper



Model 11-400 on an FD Fan Damper

Beck actuator applications in mining and mineral processing facilities include:

Smelters

- · Pressure Control Dampers
- Roaster Pressure Dampers
- Air Flow Dampers
- Baghouse Dampers
- ID Fan Dampers
- Combustion Air Dampers
- Fuel Valves
- Exhaust Dampers
- · Recirculation Dampers
- Tempering Air Dampers

Heavy Media Coal Plants

- Sump Level Valves
- Magnetite Diverter Valves

Flotation Plants

- Sump Level Valves
- · Froth Airflow Valves

SX-EW Plants

- Reagent Flow Valves
- Slurry Valves
- Sump Level Valves

Pelletizing Plants

- · Acid Control Valves
- Sump Level Valves
- Slurry Valves

Boilers

- ID Fan Dampers
- FD Fan Dampers
- Coal Mill Dampers
- Underfire Air Dampers
- Windbox Dampers
- Boiler Feedwater Valves
- Fuel Valves

The Beck Motor: No Burnout, Continuous Duty

The unique motor is one of the features that sets Beck actuators apart from other typical electric actuators. Beck's no burnout motor ensures that the actuator is available 100% of the time. There are no duty cycle limitations typical of most electric actuators, so the Beck actuator tracks the control signal perfectly, greatly simplifying loop tuning.

The Beck motor:

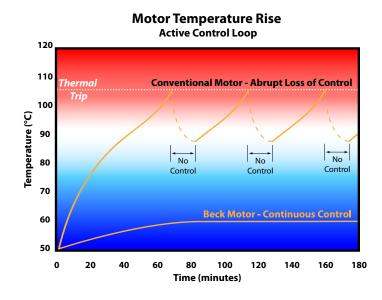
- Reaches full speed and torque in milliseconds eliminating dead time.
- Stops instantaneously—eliminating coast and overshoot.
- Provides extremely accurate, repeatable positioning with no required maintenance.
- Draws very low current (0.16 to 3.0 A in most applications) permitting easy integration with UPS systems.

And . . .

 Never overheats or burns-out; even under demanding modulating or stalled conditions.



Model 11-200 on an Exhaust Damper



Tested in an active modulating loop, conventional motors rose rapidly in temperature, tripping thermal overload devices and becoming unavailable for extended time intervals. Only the Beck motor remained stable for continuous operation.

Digital Electronics: Repeatable Control, Simple Operation, and Diagnostic Capabilities

Beck actuators are equipped with field-proven electronics that provide excellent position control in response to modulating control signals. This maximizes control loop performance by ensuring that the actuator and damper respond exactly as the control loop requires.

The DCM is equipped with a local interface panel for pushbutton calibration functions without the need for external devices or software. LED diagnostic lights display a number of status conditions.

The DCM is also equipped with a HART communications interface to provide bidirectional digital communications with the DCM over the existing analog demand wiring—facilitating access to the added functions and information without interfering with control or requiring new wiring. Communications can be accomplished either remotely or locally using any standard HART-based communication tool.

In addition to HART, other DCM versions are available that support Foundation Fieldbus, Profibus PA or Modbus RTU communications. Modbus TCP (Ethernet) is supported using a Modbus RTU DCM along with an interface module. All interfaces are compatible with common asset management systems.

A serial interface also allows for actuator configuration changes, actuator information reporting and assistance in troubleshooting.





Digital Control Module (DCM)


Over-travel Limit and Auxiliary Switches

Beck actuators include heavy-duty, single-pole, double-throw (SPDT) switches for electrical over-travel protection, or either open/close or multi-position control. Switch cams will not slip because each is mounted to the shaft by an integral, tangential clamping means—with no set screws to mar the shaft.

Every actuator is equipped with two overtravel limit switches. Optionally, actuators can be equipped with up to four auxiliary switches that can be set to operate at any desired point of actuator travel, thus providing discrete inputs for control or indication.

Common throughout most Beck actuator models, the SPDT switches provide the following:

- A maximum rating of 6 A at 120 V ac (three times the maximum motor current for most models) to ensure long life.
- Auxiliary switches are field-adjustable with infinite positioning throughout the actuator's travel range.
- May initiate secondary functions or provide remote indication of actuator position.



Contactless Position Sensor (CPS), over-travel limit switches and auxiliary switches

Actuator Train: Power and Durability

Beck's durable gear train maintains accurate, consistent positioning even under the demanding conditions of an active control loop.

- Gear trains employ a unique, all spur gear construction using only heat-treated alloy steels and ductile iron.
- Efficient, wide-faced spur gears ensure long life and eliminate wear-induced backlash and positioning inaccuracies common in worm gear and "Scotch-yoke" designs.
- Integral self-locking mechanism ensures that actuators hold a minimum of 200% of rated torque with the motor de-energized.
- Durable design provides up to 4 days of protection against intermittent or extended accidental stalls.
- Stall protection is provided by the DCM. This configurable, time-based function shuts off motor power and provides alarm indication in the event of a actuator stall.



Electric Handswitch: Timesaving Local Operation

The built-in electric Handswitch allows simple operation of the driven device. This saves time during installation and troubleshooting, allowing on-line adjustments to be made quickly and easily by bypassing the electronics in the actuator and control system.

The Handswitch also serves as an electrical backup in the event of control system failure.



Manual Handwheel: Convenient Manual Control Without Declutch

An easy-to-turn, spoke-free Handwheel is incorporated into the design to allow manual operation during installation or power outages.

- Handwheel can be used to move valves/ dampers to any position smoothly and easily even under full load conditions.
- Mechanical stops in the housing prevent manual over-travel.



Housing: Superior Protection and Convenient Access to Components

Beck actuators feature a cast aluminum body with individual compartments to protect components from moisture and dirt, and allow easy access for installation and calibration.

- Precision-machined aluminum alloy castings with corrosion-resistant polyurethane paint provide a rugged, dust-tight, weatherproof Type-4X enclosure. Hazardous location ratings are also available.
- Individual compartments protect all major components: Motor, DCM, CPS, gear train and installation wiring terminal board.
- Gasketed covers provide extra protection for abusive indoor environments and harsh outdoor climates. Beck actuators are designed to operate in -40°F. to 185°F. temperatures.
- Each compartment can be accessed without exposing other components to the environment.
- Output and Handwheel shafts are sealed with weatherproof, double-lip cartridge seals.



Individual compartments protect components

Linkage: Beck Linkage Kits and Link-Assist™ Program Ensure the Best Connection

The unique design of the crank arm allows infinite position adjustment to simplify installation.

Engineered linkage kits are available to complete the connection from the crank arm to the damper. Once the connection is made, the linkage length may be adjusted, simplifying the final mechanical calibration. Also, Beck rod ends incorporate a bearing to compensate for some lateral misalignment.

Beck's Link-Assist™ program provides a printout showing the optimum actuator and linkage configuration for the application. The linkage arrangement can be characterized to match the torque profile of the application. Request this free service to save time, simplify installation and ensure the best performance at the lowest possible cost.



Baghouse Tempering Air Damper



Group 31 actuator on a North American valve



Model 11-200 on a Reverse Air Fan Damper



Model 11-400 on a Furnace Hopper

Installing New or Retrofit Beck Actuators can Result in Immediate Cost Savings

Beck control actuators can start improving reliability and process efficiency as soon as they are installed, by reducing waste and eliminating costly maintenance.

Beck Sales Engineers will assist you in selecting the models that are best suited to your needs. Beck will also help plan mounting locations, linkage hardware, torque, timing, and signal connections. Beck can help you save time, simplify installation, and ensure the best performance at the lowest possible cost.

Whether you are equipping a new facility or upgrading an existing system, you can maximize the efficiency of your plant by specifying Beck, the proven choice of mining facilities throughout the world.

Contact a Beck Sales Engineer at 215-968-4600 to find out more about the best actuators for your installations. Visit our website at www.haroldbeck.com. E-mail: sales@haroldbeck.com

GENERAL SPECIFICATIONS

Actuator Power	
Models 11	120 V ac, single-phase, 60 Hz (50 Hz Optional) (208, 240, 380, 415, 480 & 575 V ac, 60 or 50 Hz Optional)
Model 14 & 29	120 V ac, single-phase, 60 Hz (50 Hz Optional) (240 V ac, single-phase, 60 or 50 Hz Optional)
Model 22-309	120 V ac, single-phase, 60 or 50 Hz (240 V ac Optional) (208, 240, 380, 415, 480, 575 V ac, three-phase, 60 or 50 Hz Optional)
Model 22-409	208 V ac, three-phase, 60 or 50 Hz (240, 380, 415, 480, 575 V ac Optional)
Model 22-809	480 V ac, three-phase, 60 or 50 Hz (208, 240, 380, 415, 575 V ac Optional)
Model 31	120 V ac, single-phase, 60 or 50 Hz
Output Torque/Thrust	
Model 11	Up to 1,800 lb-ft (2440 N•m)
Model 14	Up to 4,000 lbs of thrust (17 800 N)
Model 22	Up to 8,000 lb-ft (10 846 N•m)
Model 29	Up to 6,100 lbs of thrust (27 134 N)
Model 31	Up to 30 lb-ft (41 N•m)
Operating Conditions	
Models 11, 14 & 29	–40° to 185° F (–40° to 85° C) 0 to 100% relative humidity, non-condensing
Model 31	–40° to 150° F (–40° to 65° C) 0 to 100% relative humidity, non-condensing
Communication Interface Options	
Models 11, 14, 22 & 29 (Option 9 only)	HART, Modbus RTU, Modbus TCP (Ethernet), Foundation Fieldbus, Profibus PA, local pushbutton/LEDs and DB9 Serial Commands
Position Feedback Signal	4–20 mA or 1–5 V dc (V dc not available with Option 9)
Action on Loss of Input Signal	Stays in place (all models) or moves to a preset position (configurable with some models)
Action on Loss of Power	Stays in place
Enclosure	Type 4 or 4X (depending on specific model). Models approved for use in Hazardous classified locations are also available—contact a Beck Sales or Application Engineer for details.









HAROLD BECK & SONS, INC.

Made in USA

